Social care charging policy: Summary report

This report was created on Monday 06 January 2020 at 14:12.

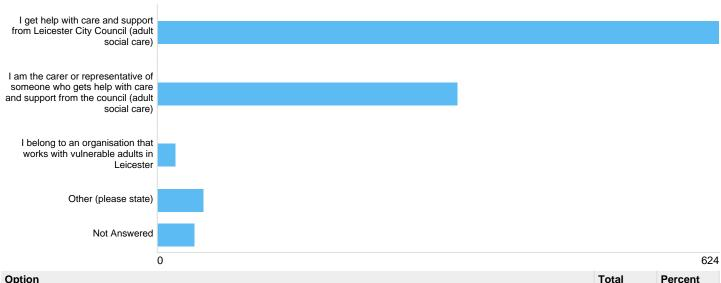
The consultation ran from 02/09/2019 to 15/11/2019.

Contents

Question 1: Please tick the box that applies. If you are filling this in on behalf of someone else, please tick the box that applies to	2
the individual.	
About You	2
If other, please specify	2
Question 2: What is your postcode?	2
Postcode	2
Question 3: If you were assessed to pay more per week towards your care, due to the change in the treatment of disability benefits	3, 2
how would this affect you? If you are not a service user, please answer how you think others may be affected by the change.	
Please tick all that apply.	
Question 2	2
Question 4: Do you have any other comments about the proposed change?	3
Any other comments?	3
Question 5: Ethnic background:	4
Ethnicity	4
If you said your ethnic group was one of the 'Other' categories, please tell us what this is:	5
Question 6: What is your gender identity?	5
Gender	5
Other gender	5
gender ID same as birth	6
Question 7: Age:	6
Age	6
Question 8: Disability	7
Q7	7
Disability detail	8
Other disability	9
Question 9: Sexual orientation. Do you consider yourself to be	9
sexuality	9
Other sex	9
Question 10: How would you define your religion or belief?	10
religion	10
other religion	10

Question 1: Please tick the box that applies. If you are filling this in on behalf of someone else, please tick the box that applies to the individual.

About You



Option	Total	Percent	
I get help with care and support from Leicester City Council (adult social care)	624	61.72%	
I am the carer or representative of someone who gets help with care and support from the council (adult social care)	332	32.84%	
I belong to an organisation that works with vulnerable adults in Leicester	19	1.88%	
Other (please state)	50	4.95%	
Not Answered	40	3.96%	

If other, please specify

There were 61 responses to this part of the question.

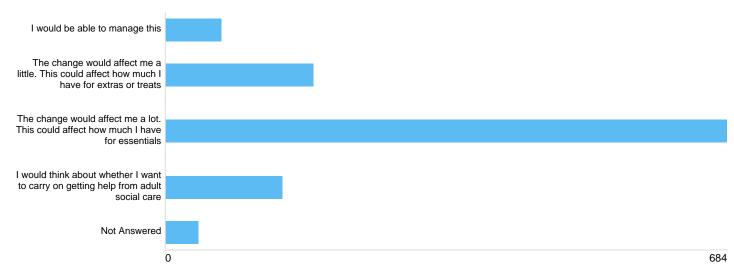
Question 2: What is your postcode?

Postcode

There were 922 responses to this part of the question.

Question 3: If you were assessed to pay more per week towards your care, due to the change in the treatment of disability benefits, how would this affect you? If you are not a service user, please answer how you think others may be affected by the change. Please tick all that apply.

Question 2



Option	Total	Percent
I would be able to manage this	68	6.73%
The change would affect me a little. This could affect how much I have for extras or treats	180	17.80%
The change would affect me a lot. This could affect how much I have for essentials	684	67.66%
I would think about whether I want to carry on getting help from adult social care	142	14.05%
Not Answered	39	3.86%

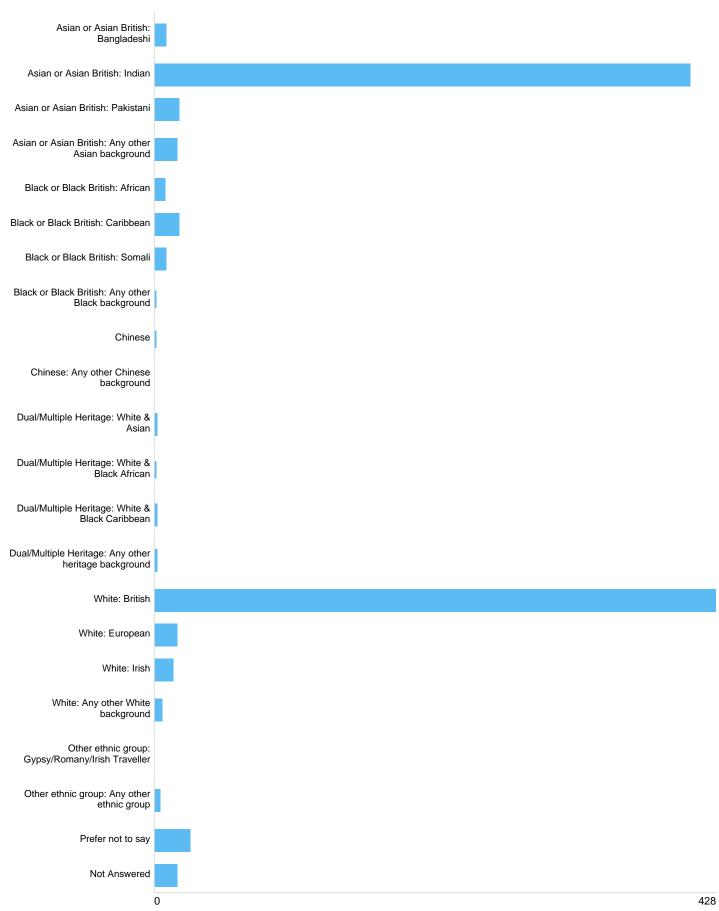
Question 4: Do you have any other comments about the proposed change?

Any other comments?

There were $\boldsymbol{429}$ responses to this part of the question.

Question 5: Ethnic background:

Ethnicity



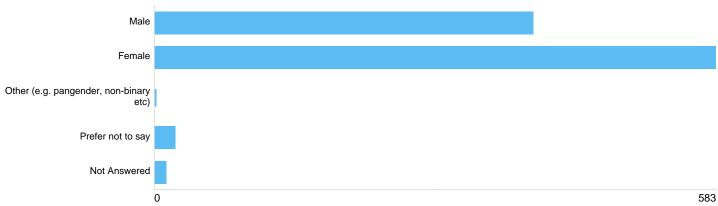
Option	Total	Percent
Asian or Asian British: Bangladeshi	9	0.89%
Asian or Asian British: Indian	408	40.36%
Asian or Asian British: Pakistani	19	1.88%
Asian or Asian British: Any other Asian background	17	1.68%
Black or Black British: African	8	0.79%
Black or Black British: Caribbean	19	1.88%
Black or Black British: Somali	9	0.89%
Black or Black British: Any other Black background	1	0.10%
Chinese	1	0.10%
Chinese: Any other Chinese background	0	0%
Dual/Multiple Heritage: White & Asian	2	0.20%
Dual/Multiple Heritage: White & Black African	1	0.10%
Dual/Multiple Heritage: White & Black Caribbean	2	0.20%
Dual/Multiple Heritage: Any other heritage background	2	0.20%
White: British	428	42.33%
White: European	17	1.68%
White: Irish	14	1.38%
White: Any other White background	6	0.59%
Other ethnic group: Gypsy/Romany/Irish Traveller	0	0%
Other ethnic group: Any other ethnic group	4	0.40%
Prefer not to say	27	2.67%
Not Answered	17	1.68%

If you said your ethnic group was one of the 'Other' categories, please tell us what this is:

There were 15 responses to this part of the question.

Question 6: What is your gender identity?

Gender

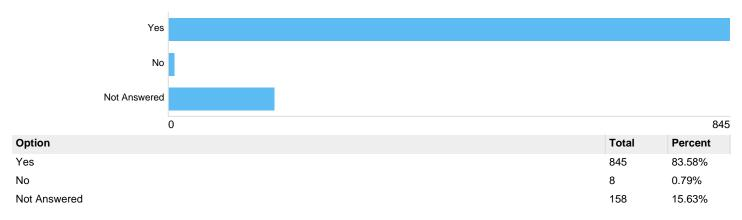


ů		000
Option	Total	Percent
Male	393	38.87%
Female	583	57.67%
Other (e.g. pangender, non-binary etc)	2	0.20%
Prefer not to say	21	2.08%
Not Answered	12	1.19%

Other gender

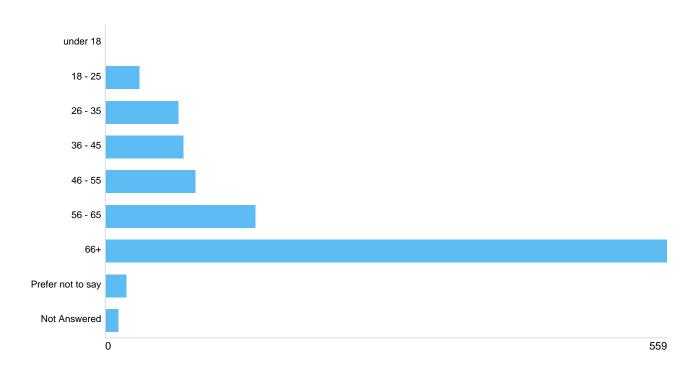
There were **3** responses to this part of the question.

gender ID same as birth



Question 7: Age:

Age



Option	Total	Percent
under 18	0	0%
18 - 25	33	3.26%
26 - 35	72	7.12%
36 - 45	77	7.62%
46 - 55	89	8.80%
56 - 65	149	14.74%
66+	559	55.29%
Prefer not to say	20	1.98%
Not Answered	12	1.19%

Question 8: Disability

Q7



Option	Total	Percent
Yes	886	87.64%
No	58	5.74%
Prefer not to say	29	2.87%
Not Answered	38	3.76%

Disability detail

A long standing illness or health			
condition such as cancer, HIV,			
diabetes, chronic heart disease, or			
epilepsy			
epilepsy			
A mental health difficulty, such as			
depression, schizophrenia or			
anxiety disorder			
A physical impairment or mobility			
issues, such as difficulty using			
your arms or using a wheelchair or			
crutches			
citicites			
A social / communication			
impairment such as a speech and			
language impairment or			
Asperger's syndrome / other			
autistic spectrum disorder			
A specific learning difficulty or			
disability such as Down's			
syndrome, dyslexia, dyspraxia or			
AD(H)D			
Blind or have a visual impairment			
Dilliu of have a visual impairment			
uncorrected by glasses			
Deaf or have a hearing impairment			
An impairment, health condition or			
learning difference that is not listed			
above (specify if you wish)			
Drafar nat to and			
Prefer not to say			
Other			
Not Answered			
Not / IIISWEIEU			
	0		

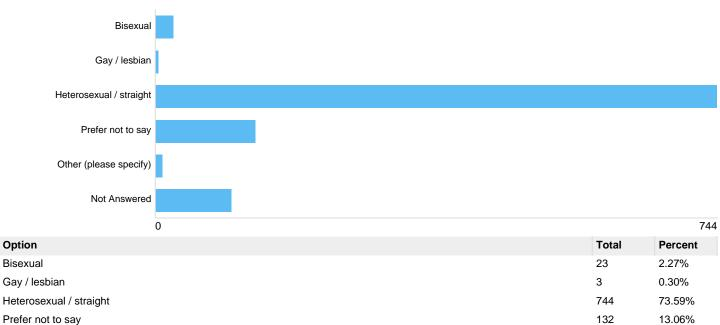
Option	Total	Percent
A long standing illness or health condition such as cancer, HIV, diabetes, chronic heart disease, or epilepsy	328	32.44%
A mental health difficulty, such as depression, schizophrenia or anxiety disorder	260	25.72%
A physical impairment or mobility issues, such as difficulty using your arms or using a wheelchair or crutches	526	52.03%
A social / communication impairment such as a speech and language impairment or Asperger's syndrome / other autistic spectrum disorder	170	16.82%
A specific learning difficulty or disability such as Down's syndrome, dyslexia, dyspraxia or AD(H)D	146	14.44%
Blind or have a visual impairment uncorrected by glasses	109	10.78%
Deaf or have a hearing impairment	140	13.85%
An impairment, health condition or learning difference that is not listed above (specify if you wish)	69	6.82%
Prefer not to say	20	1.98%
Other	96	9.50%
Not Answered	102	10.09%

Other disability

There were **188** responses to this part of the question.

Question 9: Sexual orientation. Do you consider yourself to be...

sexuality



Prefer not to say

Other (please specify)

Not Answered

Other sex

There were 16 responses to this part of the question.

9

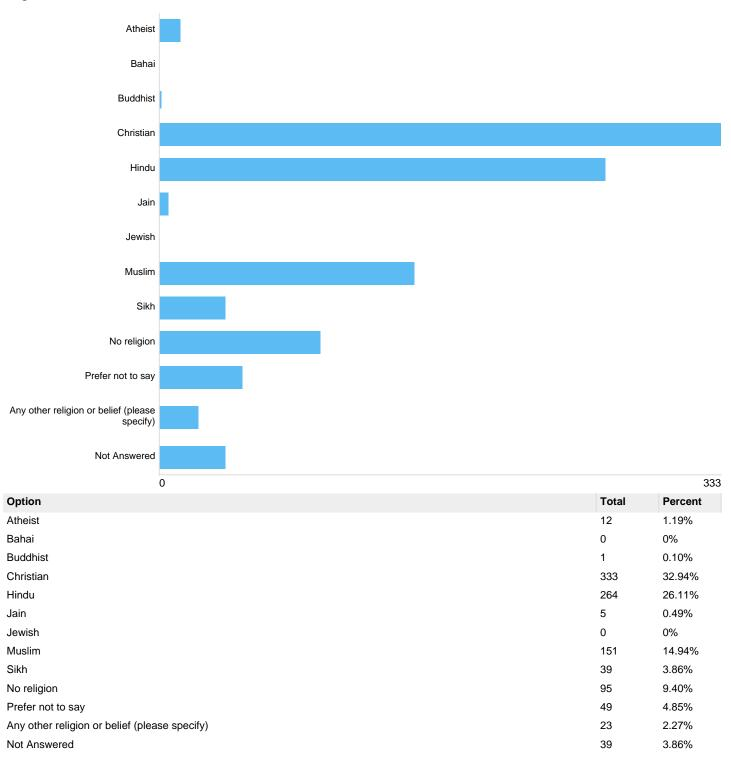
100

0.89%

9.89%

Question 10: How would you define your religion or belief?

religion



other religion

There were 917 responses to this part of the question.